Student Feedback Report 2019-20

Student	Student Feedback Report 2019-20			
	No. of Students			
Param.	submitting			
	feedback	1325		
Gender	No. of boys	750	57%	
Genuer	No. of girls	575	43%	
Hons/Gen	Honours Students	551	42%	
nons/ Gen	General Students	774	58%	
Stroom	Arts Students	1125	85%	
Stream	Science Students	200	15%	

Question wise feedback report

Are the classes for Honours and General		
regular?		
Yes	1200	91%
No	125	9%

Was the syllabus completely covered in the		
classroom?		
Yes	1291	97%
No	34	3%

SUDENTS FEEDBACK REPORT BY SEX AND STREAM (2019-2020) Rate of response 100% 80% 60% 40% 20% 0% Girls Honours Science Boys General Arts Students Students Students Students Gender Hons/Gen Stream FEEDBACK REPORT FROM STUDENTS **RATE OF COVERAGE OF SYLLABUS REGARDING REGULAR CLASSES** IN THE CLASSROOM 100% Yes No 0% Coverage of Yes syllabus No

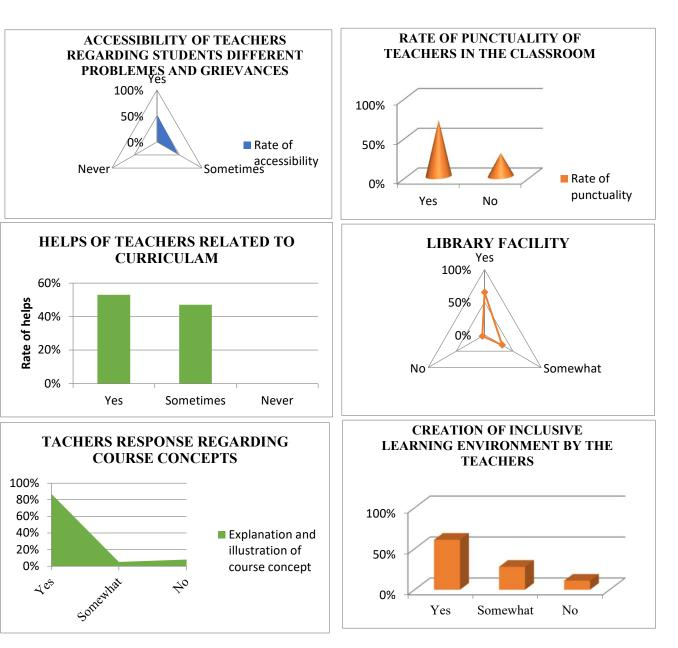
Do you find the teachers easily accessible for expressing various problems and grievances?		
Always	810	61%
Sometimes	405	31%
Never	110	8%

Are the teachers punctual in attending the class?		
Yes	935	71%
No	390	29%

Do the teachers provide you with the materials, notes, books etc. related to the curriculum?		
Yes	705	53%
Sometimes	620	47%
Never	0	0%

Is the library equipped with enough and quality books for your perusal?			
Yes 865 65%			
Somewhat	411	31%	
No	49	4%	

Did the teacher effectively explain and illustrate		
course concepts?		
Yes	1185	89%
Somewhat	60	5%
No	80	6%



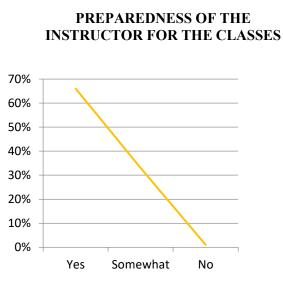
Did the teacher create a welcoming and inclusive learning environment?		
Yes	812	61%
Somewhat	365	28%
No	148	11%

Are the instructors well prepared for the		
classes?		
Yes	965	66%
Somewhat	311	33%
No	49	1%

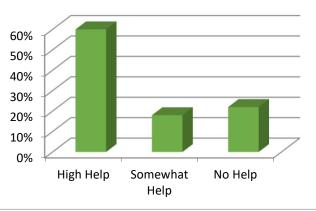
Are the teachers efficient in communication and		
easy to understand?		
Yes	985	74%
Somewhat	301	22%
No	39	4%

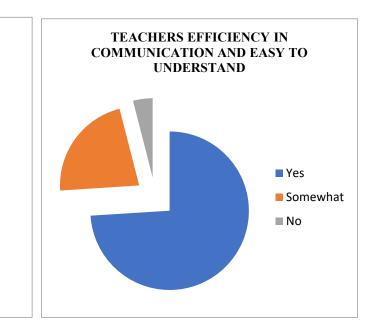
What help do the teachers provide in building			
your confidence and personality?			
High Help	791	60%	
Somewhat Help	245	18%	
No Help	289	22%	

Did the instructional materials increase your		
knowledge and skills in the subject matter?		
Yes	701	53%
Somewhat	525	40%
No	99	7%











No 🛛



